### HOW TO WASH YOUR HAND PROPERLY



### WET HANDS WITH WATER.



### APPLY ENOUGH SOAP TO COVER ALL HAND SURFACES.



#### RUB HANDS PALM TO PALM.



# RIGHT PALM OVER LEFT DORSAM WITH INTERFACED FINGERS AND VICE VERSA.







## PALM TO PALM WITH FINGERS INTERLACED.




### BACKS OF FINGERS TO OPPOSING PALMS WITH FINGERS INTERLOCKED.





#### ROTATIONAL RUBBING OF LEFT THUMB CLASPED IN RIGHT PALM AND VICE VERSA.





ROTATIONAL RUBBING, BACKWARDS AND FORWARDS WITH CLASPED FINGERS OF RIGHT HAND IN LEFT PALM AND VICE VERSA.






#### RINSE HAND WITH WATER.





# DRY HANDS THOROUGHLY WITH A SINGLE USE TOWEL.



#### USE TOWEL TO TURN OFF THE FAUCET.

